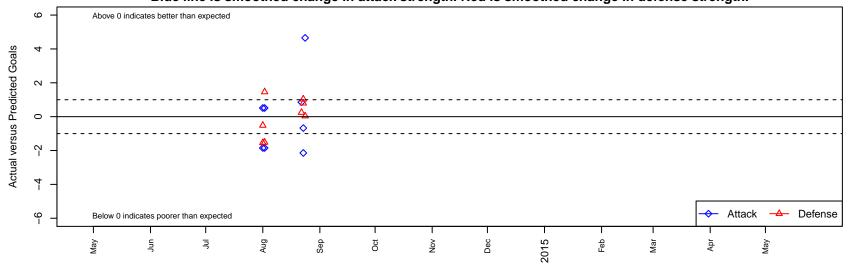
## **CWSA Meteors B03**

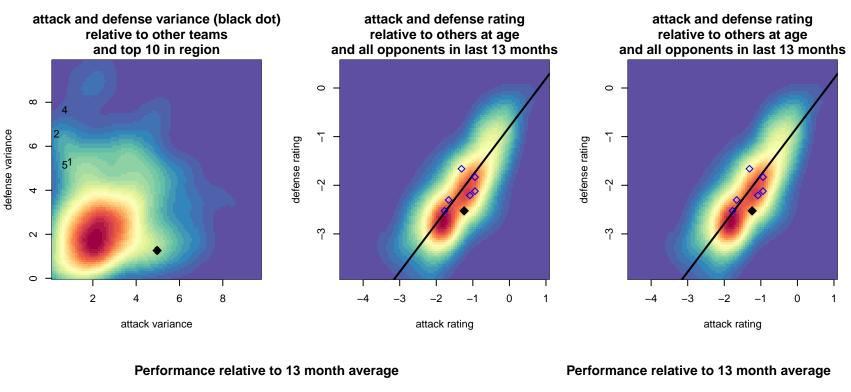
, B03 total strength=261 attack=0.29 defense=0.08 alt names used: CWSA Meteors Meteors Venues played: 2014 Cowlitz Kickoff BU11 2014 Summer Slam U11

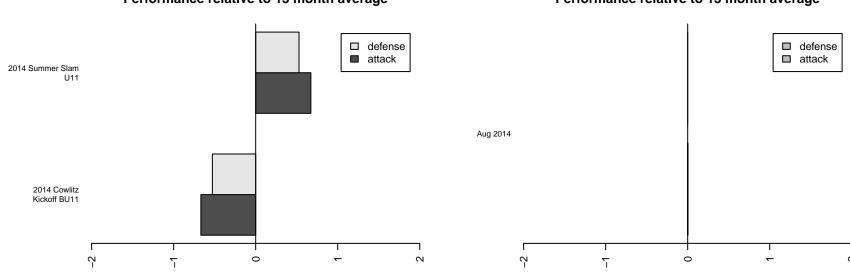
CWSA Meteors B03

Dots are actual minus expected GF (blue circles) and GA (red triangles).

Blue line is smoothed change in attack strength. Red is smoothed change in defense strength.

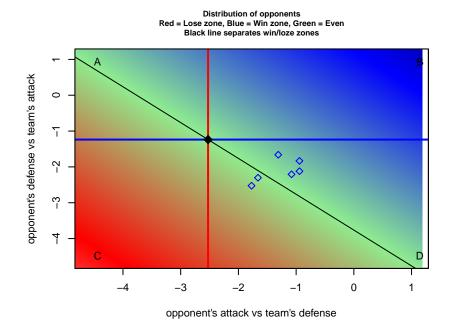






average number of goals per game relative to expected

average number of goals per game relative to expected



olot. A=Neither has attack advantage, B=Opponent has both attack and defense advantage, C=Opponent has both attack and defense disadvantage, D=Both have

date	home		away		venue	pred.home	pred.away
2014-08-24	CWSA Meteors B03	8	Washington Timbers Burgundy B03	2	2014 Summer Slam U11	3.35	2.04
2014-08-23	Capital FC Timbers Black B03	4	CWSA Meteors B03	0	2014 Summer Slam U11	5.04	2.14
2014-08-23	Pacific FC Real Azul B03	3	CWSA Meteors B03	2	2014 Summer Slam U11	3.80	2.67
2014-08-22	CWSA Meteors B03	3	NEU PDX Blue B03	4	2014 Summer Slam U11	2.14	4.24
2014-08-02	Timber Barons B03	4	CWSA Meteors B03	1	2014 Cowlitz Kickoff BU11	2.48	2.85
2014-08-02	FC Salmon Creek -Unk B03	2	CWSA Meteors B03	2	2014 Cowlitz Kickoff BU11	3.46	1.49
2014-08-01	FC Salmon Creek -Unk B03	5	CWSA Meteors B03	2	2014 Cowlitz Kickoff BU11	3.46	1.49
2014-08-01	CWSA Meteors B03	1	Timber Barons B03	3	2014 Cowlitz Kickoff BU11	2.85	2.48